# PKWARE Rebranding Quick Start Guide

The following are before and after examples of the most visible areas of the PKWARE product rebranding effort

### **Company Logo**

Current





#### **Product Name**

Products previously referred to as 'PKWARE' or 'Smartcrypt' are now PK Protect

### **Logo and Icon Updates**

### **Desktop Application Icon**

### Current



Smartcrypt

# New



PK Protect

# PKWARE Encrypted File Icon

#### Current



PKWARE.zip

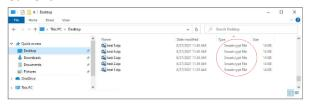
#### New



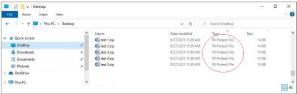
PKWARE.zip

# File Type Names in Windows Explorer

#### Current



# New



### System tray icon

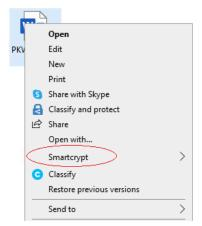
#### Current



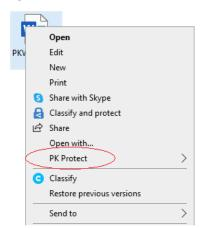


# Right Click Menu Selection

### Current



#### New



# Integrated Tabs in the Microsoft Office Applications Current



#### New



# PKWARE Enterprise Manager (PEM) is now PK Protect Endpoint Manager (PEM)

#### Current



#### New



### **End-User Login Prompt**

# Current



#### New



# **Reader Updates**

Smartcrypt Reader is now PK Protect Reader Current





# **Mobile Application Updates**

Smartcrypt and Smartcrypt for Intune mobile apps are new PK Protect and PK Protect for Intune

# Mobile App Icons – Standard Mobile App

#### Current





# Mobile App Icons - Intune Based Mobile App Current



#### New



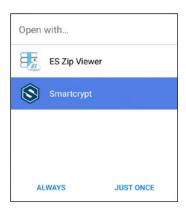
# Mobile Application Splash / Login Page Current

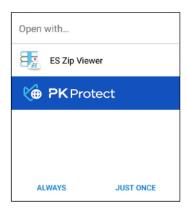


#### New



Mobile Application Selection Screen Current





# Mobile Encrypt Icon Current



